

2023 Over-the-counter Drug Card (OTC) Benefit D-SNP & non-D-SNP Members

What is the Over the Counter (OTC) benefit?

 The OTC benefit is a supplemental benefit providing a quarterly dollar allowance to members. This quarterly allowance can be used toward eligible items (ex. Vitamins, Supplements, Cold medicine, Flu medicine, Allergy medicine, COVID-19 supplies, and toothpaste without whitening).

Who is the vendor providing this service?

• Providence Health Assurance partners with InComm for administration of this benefit. InComm partners with Medline for the OTC network of retailers and products.

Which plans are eligible for the OTC benefit and how much will members get?

Plan Name	PBP	Allowance
Timber	H9047-054	\$40/QTR
Pine	H9047-063	\$40/QTR
Bridge	H9047-059	\$70/QTR
Cottonwood	H9047-062	\$70/QTR
Focus	H9047-033	\$75/QTR
Reverence	H9047-035	\$75/QTR
Sycamore	H9047-066	\$110/QTR
Extra	H9047-064	\$195/QTR
Dual Plus	H9047-043	\$195/QTR

- Allowance will be provided in full each quarter. Any unspent dollars will carry over month to month until 12/31 of each plan year.
- Balance cannot be carried over from plan year to plan year.
- Eligible OTC items must be provided through Medline's participating retail network.

How will a member receive their card?

- For the start of the 2023 plan year, a new **True Health Benefit Card** with an instructional insert will be mailed to members. InComm mails the cards in late December for new and existing members to receive by 1/1/2023. When new members join our plan mid-2023, cards will be mailed as soon as Providence provides the eligibility file and funding to InComm.
- The True Health card will contain a bank fund (wallet) for the OTC benefit. It will be preloaded with the first quarter allowance.



Important notes about this card:

 Depending on the member's benefits, the new True Health Benefit Card will have separate funds (wallets) for the Flex Dental benefit, OTC benefit, and Health Incentive benefit loaded on the same card. The True Health Benefit Card can be identified by its blue color and Visa logo shown here.



- This 2023 physical card replaces the 2022 virtual card that was used for both OTC and Health Incentives programs.
- Members should keep this new card year over year for plan renewals with Providence Medicare Advantage plans.
- PLEASE NOTE: Members with only the Health Incentive benefit will receive a grey card called *Health Incentive Card* shown on the Health Incentives FAQ.

How will a member activate their card?

- To activate the card, members should refer to the instructional insert they receive with their card in the mail.
 - Members will need their card number which is printed on the front of the card.
 - Members will also need their date of birth (MMDDYYYY).
- On-line activation
 - New member portal www.mybenefitscenter.com This portal is recommended for the most comprehensive end-to-end member experience. It provides the same service as the below portal, but with more features.
 - Existing and older portal <u>www.athome.medline.com/providence</u> is still available. However, the new member portal (above) provides a more comprehensive experience.
- Phone activation
 - Members can call the number on the activation sticker on the front of the True
 Health Card 1-833-684-8472 for assistance in activating the card.

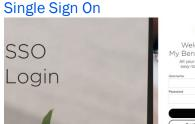


 Members can also call Providence Medicare Advantage Plans Customer Service at [503-574-8000 or 1-800-603-2340 toll-free (TTY: 711), 7 days a week, 8 a.m. to 8 p.m. (Pacific Time) for assistance.].

С

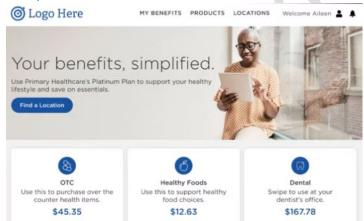
What does the new member portal, mybenefitscenter.com, look like for members?

- Demo of new member portal <u>link</u> (1 min, 40 sec).
- The True Health Card will show OTC and Dental sections for 2023.






Comprehensive View of the Member's Benefits

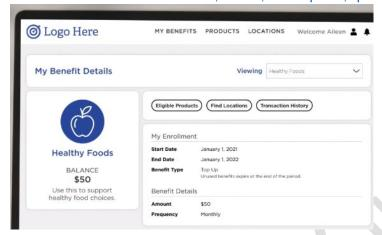


Detailed View of Each Benefit

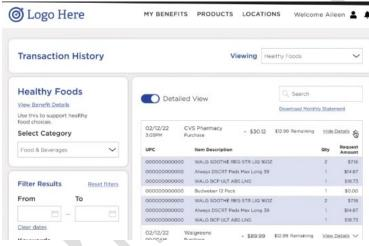




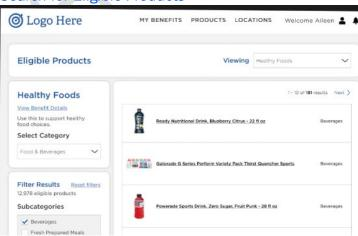
Benefit Details View - balance, dates, description, quick links



Transaction History

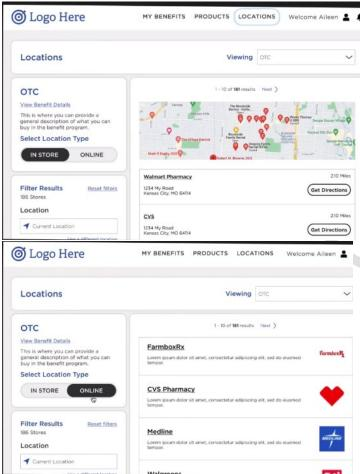


Search for Eligible Products

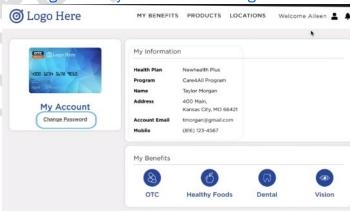








Profile Page to View Personal Information, Change Password, or Navigate to any of the Benefits Pages





Mybenefitscenter.com gives a comprehensive view of the benefits available to them,
a detailed view of each benefit showing available balance with description, important
dates, and quick links to direct online shopping or locating a retailer to shop in
person. It also allows members to activate their card, check their balance, review
transaction history, etc. Visit the demo link above for a quick look.

Where can members shop?

 Beginning 2023 there will be no difference in experience for members with the True Health Benefit card whether D-SNP or non-D-SNP. Members can use their card to shop at approved retail store locations or through online portals below.

Locations include (not a comprehensive list):

Rite-Aid Kroger Walgreens Fred Meyer

Walmart QFC Dollar General/Family Dollar CVS

Please note: Returns are not accepted due to the personal nature of these products.

Where can members get a copy of the catalog?

- Members can access the catalog here <u>2023 Medline Catalog</u>. The catalog is updated annually.
- Members can go to www.mybenefitscenter.com to see a list of participating retailers, or www.athome.medline.com/providence to download a copy.
- Members can call to request a copy by calling Medline at 833-569-2329.

How will a member get their account information?

• InComm will mail a physical card with instructional insert to each member with the mailing address on file.

What happens when a member loses their card?

 Members can contact Providence Medicare Advantage Plans Customer Service at 503-574-8000 or 1-800-603-2340 toll-free (TTY: 711), 7 days a week, 8 a.m. to 8 p.m. (Pacific Time) for assistance.

What if a member wants to check their balance?

- Card balance will be available on www.mybenefitscenter.com.
- Members can also call Card Services at 1-833-684-8472 to check their balance.
- Providence Customer Service can also see balances via admin portal.



What does the True Health card and instructional insert look like?

True Health Card image Front & Back

True Health Benefit





With Activation Sticker





True Health Card carrier for D-SNP/Dual Plus

DSNP Language



How Do I Use This Card?

Your True Health Benefit card is preloaded with funds that can be used to pay for dental care through your flexible dental benefit. This card can also be used to purchase over-the-counter (OTC) drugs and supplies through your OTC benefit. Use the card to pay for items just as you would use a credit or debit card. Please preview your Evidence of Coverage to learn about your current belance, benefit allowance, limits, and more. Your balance will grow over the year as you complete additional health screening activity. (At the end of the year, the funds on the card will not card your for the next year carding activity.) (At the end of the year, the funds on the card will not card your to the next year.)

This program automatically loads \$50 to the card each time your provider submits a claim for any of the following activities.*

- Comprehensive Annual Wellness Visit
 Health Risk Assessment

- Diabetic Eye Exams
 Diabetic Kidney Health evaluation Involves a urine test and blood test

*Funds will not be loaded to your card for completed Health Incentive Benefit activities right away. The funds are loaded only after the provider submits a claim. Please check your balance(s) at [MyBenefitsCenter.com].

What Else Can I Use My Card For?

Your flexible dental dollars may only be used at professionally licensed dental practices. Use the card to pay a portion, or the full cost, of a dental service provided at the clinic. Be zure to ask the clinic how much the service will cost beforehand, since if the cost is more than the dollars on the card, you will need to pay the balance due. You may want to reserve this dental fund for comprehensive dental services as your preventive dental services may be covered by Coordinated Care of Oregon.

Activate Your Card And See Whe Benefit Funds Are Available Under Your Plan
To view which benefit funds are available to you under your Providence Medicare Advantage Plan,
first activate your card by visiting [MyBenefitsCenter.com]. Or you can call [1-835-884-8472] to activate
your card.

To activate your card, you will need the following

- Card number printed on the front of the card
 Date of birth (MMDDYYYY)

Once your card is activated, you will be able to view more information about your specific benefits and check card balance(s).

If You Lose Your Card
If you should noe your card, or your card is suspected of being stolen or used by an unauthorized party,
please promptly contact Providence Medicare Advantage Plans Customer Service at [503-574-8000 or
1-800-903-22444 toll-free (TTY: 711), 7 days a week, 8 a.m. to 8 p.m. (Pacific Time) for assistance.]


How Long Should I Keep This Card?


The True Health Benefit card will not expire when you remain a member of your Providence Medicare Advantage plan Neae don't throw this card away. When you renew your Providence Medicare Advantage plan next year, funds will automatically be added to the same card.

HXXXX_2023PHAXXX_X



True Health Card carrier for plans with Flex Dental, OTC, and Health Incentives on one card





True Health Card carrier for plans with OTC and Health Incentives on one card



